

Fifteenth Edition

AN INTRODUCTION TO

Physical Science

SHIPMAN • WILSON • HIGGINS • LOU

Copyright 2021 Cengage Learning. All Rights Reserved. May not be copied, scanned, or duplicated, in whole or in part. WCN 02-200-203

SHIPMAN • WILSON • HIGGINS • LOU



AN INTRODUCTION TO Physical Science

Fifteenth Edition

JAMES T. SHIPMAN Ohio University

JERRY D. WILSON Lander University

CHARLES A. HIGGINS, Jr. Middle Tennessee State University

BO LOU Ferris State University



Australia • Brazil • Mexico • Singapore • United Kingdom • United States

Copyright 2021 Cengage Learning. All Rights Reserved. May not be copied, scanned, or duplicated, in whole or in part. WCN 02-200-203

Copyright 2021 Cengage Learning. All Rights Reserved. May not be copied, scanned, or duplicated, in whole or in part. Due to electronic rights, some third party content may be suppressed from the eBook and/or eChapter(s). Editorial review has deemed that any suppressed content does not materially affect the overall learning experience. Cengage Learning reserves the right to remove additional content at any time if subsequent rights restrictions require it.

ICHEUNG/ShutterStock.com

This is an electronic version of the print textbook. Due to electronic rights restrictions, some third party content may be suppressed. Editorial review has deemed that any suppressed content does not materially affect the overall learning experience. The publisher reserves the right to remove content from this title at any time if subsequent rights restrictions require it. For valuable information on pricing, previous editions, changes to current editions, and alternate formats, please visit <u>www.cengage.com/highered</u> to search by ISBN#, author, title, or keyword for materials in your areas of interest.

Important Notice: Media content referenced within the product description or the product text may not be available in the eBook version.

Copyright 2021 Cengage Learning. All Rights Reserved. May not be copied, scanned, or duplicated, in whole or in part. WCN 02-200-203



An Introduction to Physical Science, Fifteenth Edition James T. Shipman, Jerry D. Wilson, Charles A. Higgins, Jr., Bo Lou

Product Director: Mark Santee

Product Managers: Nate Thibeault and Rita Lombard

Product Assistants: Kyra Kruger and Tim Biddick

Marketing Manager: Timothy Cali

Learning Designer: Michael Jacobs

Senior Subject Matter Expert: Matthew Kohlmyer

Subject Matter Expert: Joshua Roth

Senior Content Manager: Michael Lepera

Senior Digital Delivery Lead: Nikkita Kendrick

Senior Program Manager, WebAssign: Karen Nippert

IP Analyst: Ashley Maynard

IP Project Manager: Kelli Besse

Production Service: Lori Hazzard, MPS Limited

Art Director: Lizz Anderson

Cover Designer: Nadine Ballard

Cover Image: YIUCHEUNG/ShutterStock.com

© 2021, 2016, 2013 Cengage Learning, Inc.

Unless otherwise noted, all content is © Cengage.

ALL RIGHTS RESERVED. No part of this work covered by the copyright herein may be reproduced or distributed in any form or by any means, except as permitted by U.S. copyright law, without the prior written permission of the copyright owner.

For product information and technology assistance, contact us at Cengage Customer & Sales Support, 1-800-354-9706 or support.cengage.com.

For permission to use material from this text or product, submit all requests online at www.cengage.com/permissions.

Library of Congress Control Number: 2019951607

ISBN: 978-1-337-61641-6

Loose-leaf Edition: 978-0-357-02144-6

Cengage

200 Pier 4 Blvd Boston, MA 02210 USA

Cengage is a leading provider of customized learning solutions with employees residing in nearly 40 different countries and sales in more than 125 countries around the world. Find your local representative at www.cengage.com.

Cengage products are represented in Canada by Nelson Education, Ltd.

To learn more about Cengage platforms and services, register or access your online learning solution, or purchase materials for your course, visit **www.cengage.com**.

Printed in the United States of America Print Number: 01 Print Year: 2020

Copyright 2021 Cengage Learning. All Rights Reserved. May not be copied, scanned, or duplicated, in whole or in part. WCN 02-200-203

Copyright 2021 Cengage Learning. All Rights Reserved. May not be copied, scanned, or duplicated, in whole or in part. Due to electronic rights, some third party content may be suppressed from the eBook and/or eChapter(s). Editorial review has deemed that any suppressed content does not materially affect the overall learning experience. Cengage Learning reserves the right to remove additional content at any time if subsequent rights restrictions require it.

Brief Contents

- Chapter 1 Measurement 1
- Chapter 2 Motion 28
- Chapter 3 Force and Motion 52
- Chapter 4 Work and Energy 81
- Chapter 5 Temperature and Heat 107
- Chapter 6 Waves and Sound 141
- Chapter 7 Optics and Wave Effects 166
- Chapter 8 Electricity and Magnetism 200
- Chapter 9 Atomic Physics 237
- Chapter 10 Nuclear Physics 267
- Chapter 11 The Chemical Elements 308
- Chapter 12 Chemical Bonding 337
- Chapter 13 Chemical Reactions 368
- Chapter 14 Organic Chemistry 401
- Chapter 15 Place and Time 431
- Chapter 16 The Solar System 458
- Chapter 17 Moons and Small Solar System Bodies 490
- Chapter 18 The Universe 520
- Chapter 19 The Atmosphere 557
- Chapter 20 Atmospheric Effects 591
- Chapter 21 Structural Geology and Plate Tectonics 629
- Chapter 22 Minerals, Rocks, and Volcanoes 659
- Chapter 23 Surface Processes 691
- Chapter 24 Geologic Time 717

Copyright 2021 Cengage Learning. All Rights Reserved. May not be copied, scanned, or duplicated, in whole or in part. WCN 02-200-203

Contents

Preface x About the Authors xvi

Chapter 1 Measurement 1

- 1.1 The Physical Sciences 2
- 1.2 Scientific Investigation 3
- 1.3 The Senses **4** HIGHLIGHT 1.1 The "Face" on Mars **5**
- 1.4Standard Units and Systems of Units6CONCEPTUAL Q&A 1.1 Time and Time Again10
- 1.5 More on the Metric System 12
- 1.6 Derived Units and Conversion Factors 14
 PHYSICAL SCIENCE TODAY 1.1 What's Your Body Density?
 Try BMI 17
 HIGHLIGHT 1.2 Is Unit Conversion Important? It Sure Is 20
- 1.7 Significant Figures 21
 Key Terms 23, Matching 23, Multiple Choice 23,
 Fill in the Blank 24, Short Answer 24,
 Visual Connection 25, Applying Your Knowledge 25,
 Important Equation 25, Exercises 26

Chapter 2 Motion 28

- 2.1 Defining Motion 29
- 2.2 Speed and Velocity 30
- 2.3 Acceleration 34
 CONCEPTUAL Q&A 2.1 Putting the Pedal to the Metal 37
 HIGHLIGHT 2.1 Galileo and the Leaning Tower of Pisa 38
 PHYSICAL SCIENCE TODAY 2.1 Rotating Tablet Screens 41
 CONCEPTUAL Q&A 2.2 And the Winner Is ... 41
- 2.4 Acceleration in Uniform Circular Motion 42

2.5 Projectile Motion 44

Key Terms **47**, Matching **47**, Multiple Choice **47**, Fill in the Blank **48**, Short Answer **48**, Visual Connection **49**, Applying Your Knowledge **49**, Important Equations **50**, Exercises **50**

Chapter 3 Force and Motion 52

- 3.1 Force and Net Force 53
- 3.2 Newton's First Law of Motion 54 CONCEPTUAL Q&A 3.1 You Go Your Way, I'll Go Mine 56
- 3.3 Newton's Second Law of Motion 57 CONCEPTUAL Q&A 3.2 Fundamental Is Fundamental 60
- 3.4 Newton's Third Law of Motion **62** HIGHLIGHT 3.1 The Automobile Air Bag **64**
- 3.5 Newton's Law of Gravitation 65 CONCEPTUAL Q&A 3.3 A Lot of Mass 66
- 3.6 Archimedes' Principle and Buoyancy 68 CONCEPTUAL Q&A 3.4 Float the Boat 69

3.7 Momentum 69

Key Terms **75**, Matching **75**, Multiple Choice **76**, Fill in the Blank **76**, Short Answer **77**, Visual Connection **78**, Applying Your Knowledge **78**, Important Equations **79**, Exercises **79**

Chapter 4 Work and Energy 81

- 4.1 Work 82
- 4.2 Kinetic Energy and Potential Energy 84 CONCEPTUAL Q&A 4.1 Double Zero 89
- 4.3 Conservation of Energy 89 CONCEPTUAL Q&A 4.2 The Race Is On 91
- 4.4 Power 92 CONCEPTUAL Q&A 4.3 Payment for Power 95
- 4.5 Forms of Energy and Consumption **95**
- 4.6 Alternative and Renewable Energy Sources 97
 PHYSICAL SCIENCE TODAY 4.1 Light Bulbs That Last 50,000 Hours? 101

Key Terms **102**, Matching **102**, Multiple Choice **102**, Fill in the Blank **103**, Short Answer **103**, Visual Connection **105**, Applying Your Knowledge **105**, Important Equations **105**, Exercises **105**

Chapter 5 Temperature and Heat 107

- 5.1 Temperature **108** CONCEPTUAL Q&A 5.1 The Easy Approximation **111**
- 5.2 Heat 111 HIGHLIGHT 5.1 Human Body Temperature 112 HIGHLIGHT 5.2 Freezing from the Top Down 114
- 5.3 Specific Heat and Latent Heat 115 CONCEPTUAL Q&A 5.2 Under Pressure 121
- 5.4 Heat Transfer 121 CONCEPTUAL Q&A 5.3 Hug the Rug 122
- 5.5 Phases of Matter 124
- 5.6 The Kinetic Theory of Gases 126
 PHYSICAL SCIENCE TODAY 5.1 Boyle's Law: Breathing and the Heimlich Maneuver 128
 HIGHLIGHT 5.3 Hot Gases: Aerosol Cans and Popcorn 131
- 5.7 Thermodynamics 131
 CONCEPTUAL Q&A 5.4 Common Descriptions 134
 Key Terms 136, Matching 136, Multiple Choice 136,
 Fill in the Blank 137, Short Answer 137,
 Visual Connection 139, Applying Your Knowledge 139,
 Important Equations 140, Exercises 140

Chapter 6 Waves and Sound 141

- 6.1 Waves and Energy Propagation 141
- 6.2 Wave Properties 143
- 6.3 Light Waves 146

- 6.4 Sound Waves 148
 CONCEPTUAL Q&A 6.1 A Tree Fell 152
 HIGHLIGHT 6.1 Noise Exposure Limits 152
 PHYSICAL SCIENCE TODAY 6.1 Deaf and Can Still Hear?
 Bone Conduction 153
- 6.5 The Doppler Effect **156** CONCEPTUAL Q&A 6.2 Faster Than Sound **157**
- 6.6 Standing Waves and Resonance 158 CONCEPTUAL Q&A 6.3 It Can Be Shattering 160

Key Terms **161**, Matching **162**, Multiple Choice **162**, Fill in the Blank **163**, Short Answer **163**, Visual Connection **164**, Applying Your Knowledge **164**, Important Equations **164**, Exercises **165**

Chapter 7 Optics and Wave Effects 166

- 7.1 Reflection **167** CONCEPTUAL Q&A 7.1 No Can See **168** CONCEPTUAL Q&A 7.2 Nighttime Mirror **170**
- 7.2 Refraction and Dispersion 170 CONCEPTUAL Q&A 7.3 Twinkle, Twinkle 172 HIGHLIGHT 7.1 The Rainbow: Dispersion and Internal Reflection 178
- 7.3 Spherical Mirrors **179** CONCEPTUAL Q&A 7.4 Up and Down **183**
- 7.4 Lenses 183 CONCEPTUAL Q&A 7.5 Right-Side-Up from Upside-Down 187 PHYSICAL SCIENCE TODAY 7.1 Visual Acuity and 20/20 Vision 188
- 7.5 Polarization 189 HIGHLIGHT 7.2 Liquid Crystal Displays (LCDs) 191
- 7.6 Diffraction and Interference **192**

Key Terms **196**, Matching **196**, Multiple Choice **196**, Fill in the Blank **197**, Short Answer **197**, Visual Connection **198**, Applying Your Knowledge **199**, Important Equations **199**, Exercises **199**

Chapter 8 Electricity and Magnetism 200

- 8.1 Electric Charge, Electric Force, and Electric Field 201
 CONCEPTUAL Q&A 8.1 Defying Gravity 204
 PHYSICAL SCIENCE TODAY 8.1 Sensitive to the Touch: Touch Screens 206
- 8.2 Current, Voltage, and Electrical Power 206 HIGHLIGHT 8.1 United States and Europe: Different Voltages 211
- 8.3 Simple Electric Circuits and Electrical Safety 212 CONCEPTUAL Q&A 8.2 Series or Parallel 215 HIGHLIGHT 8.2 Electrical Effects on Humans 218
- 8.4 Magnetism **219** HIGHLIGHT 8.3 Magnetic North Pole **225**
- 8.5 Electromagnetism 225 CONCEPTUAL Q&A 8.3 No Transformation 229

Key Terms 232, Matching 232, Multiple Choice 233, Fill in the Blank 233, Short Answer 234, Visual Connection 235, Applying Your Knowledge 235, Important Equations 235, Exercises 236

Chapter 9 Atomic Physics 237

- 9.1 Early Concepts of the Atom 238
- 9.2 The Dual Nature of Light 239 CONCEPTUAL Q&A 9.1 Step Right Up 241 HIGHLIGHT 9.1 Albert Einstein 243
- 9.3 Bohr Theory of the Hydrogen Atom 244
- 9.4 Microwave Ovens, X-Rays, and Lasers 251 CONCEPTUAL Q&A 9.2 Can't Get Through 252 HIGHLIGHT 9.2 X-Ray CAT Scan and MRI 253
- 9.5 Heisenberg's Uncertainty Principle 256
- 9.6 Matter Waves 257 CONCEPTUAL Q&A 9.3 A Bit Too Small 258
- 9.7 The Electron Cloud Model of the Atom 259 HIGHLIGHT 9.3 Electron Microscopes 260

Key Terms **262**, Matching **263**, Multiple Choice **263**, Fill in the Blank **264**, Short Answer **264**, Visual Connection **265**, Applying Your Knowledge **265**, Important Equations **266**, Exercises **266**

Chapter 10 Nuclear Physics 267

- 10.1 Symbols of the Elements 267
- 10.2 The Atomic Nucleus 269
- 10.3 Radioactivity and Half-Life **273** HIGHLIGHT 10.1 The Discovery of Radioactivity **274** CONCEPTUAL Q&A 10.1 A Misprint? **276**
- 10.4 Nuclear Reactions 283 CONCEPTUAL Q&A 10.2 Around the House 284 PHYSICAL SCIENCE TODAY 10.1 Zapped with Gamma Rays: Irradiated Food 285
- 10.5 Nuclear Fission 286 CONCEPTUAL Q&A 10.3 Out of Control 291
- 10.6 Nuclear Fusion 292
- 10.7 Effects of Radiation 296
 PHYSICAL SCIENCE TODAY 10.2 Smoking and Tobacco
 Radiation: Bad for Your Health 298
 HIGHLIGHT 10.2 Nuclear Power and Waste Disposal 298
- 10.8 Elementary Particles 300
 CONCEPTUAL Q&A 10.4 Star Trek Adventure 302
 Key Terms 302, Matching 302, Multiple Choice 303,
 Fill in the Blank 304, Short Answer 304,
 Visual Connection 305, Applying Your Knowledge 305,
 Important Equations 305, Exercises 306

Chapter 11 The Chemical Elements 308

11.1 Classification of Matter 309
 CONCEPTUAL Q&A 11.1 A Compound Question 310
 11.2 Discovery of the Elements 312

HIGHLIGHT 11.1 What Are the Naturally Occurring Elements? **314** HIGHLIGHT 11.2 Berzelius and How New Elements Are Named **315**

- 11.3 Occurrence of the Elements 315
- 11.4 The Periodic Table **319** CONCEPTUAL Q&A 11.2 An Elemental Rarity **321**
- 11.5 Naming Compounds 325
 CONCEPTUAL Q&A 11.3 A Table of Compounds? 326
 11.6 Groups of Elements 328
 - Key Terms **332**, Matching **332**, Multiple Choice **332**, Fill in the Blank **333**, Short Answer **333**, Visual Connection **334**, Applying Your Knowledge **335**, Exercises **335**

Chapter 12 Chemical Bonding 337

- 12.1 Law of Conservation of Mass 338 HIGHLIGHT 12.1 Lavoisier, "The Father of Chemistry" 339
- 12.2 Law of Definite Proportions 340
- 12.3 Dalton's Atomic Theory 342
- 12.4 Ionic Bonding 343 PHYSICAL SCIENCE TODAY 12.1 Lithium-Ion Rechargeable Batteries 350
- 12.5 Covalent Bonding 352 CONCEPTUAL Q&A 12.1 A Matter of Purity 358
- 12.6 Hydrogen Bonding **361** CONCEPTUAL Q&A 12.2 Hydrogen Bond Highways **362**

Key Terms **363**, Matching **363**, Multiple Choice **364**, Fill in the Blank **364**, Short Answer **365**, Visual Connection **366**, Applying Your Knowledge **366**, Important Equations **366**, Exercises **366**

Chapter 13 Chemical Reactions 368

- 13.1 Balancing Chemical Equations 369
- 13.2 Energy and Rate of Reaction 373
 PHYSICAL SCIENCE TODAY 13.1 Auto Air Bag Chemistry and Millions of Recalls 376
 CONCEPTUAL Q&A 13.1 Burning Iron! 378
- 13.3 Acids and Bases 380 CONCEPTUAL Q&A 13.2 Crying Time 383 HIGHLIGHT 13.1 Acids and Bases in Your Stomach 384 CONCEPTUAL Q&A 13.3 Odors, Be Gone! 386
- 13.4 Single-Replacement Reactions 389
- 13.5 Avogadro's Number 392

Key Terms **395**, Matching **395**, Multiple Choice **396**, Fill in the Blank **397**, Short Answer **397**, Visual Connection **398**, Applying Your Knowledge **399**, Important Equation **399**, Exercises **399**

Chapter 14 Organic Chemistry 401

- 14.1 Bonding in Organic Compounds 402
- 14.2 Aromatic Hydrocarbons 403
- 14.3 Aliphatic Hydrocarbons 405

- 14.4 Derivatives of Hydrocarbons 413 HIGHLIGHT 14.1 Breathalyzers 416
- 14.5Synthetic Polymers418CONCEPTUAL Q&A 14.1What Is Hair Spray?419
- 14.6 Biochemistry 421
 CONCEPTUAL Q&A 14.2 My Twisted Double Helix 422
 CONCEPTUAL Q&A 14.3 Should We Eat Too Many
 Carbohydrates? 423
 PHYSICAL SCIENCE TODAY 14.1 DNA Gene Therapy 425
 Key Terms 426, Matching 426, Multiple Choice 426,
 Fill in the Blank 427, Short Answer 427,

Visual Connection **428**, Applying Your Knowledge **429**, Exercises **429**

Chapter 15 Place and Time 431

- 15.1 Cartesian Coordinates 432 CONCEPTUAL Q&A 15.1 3-D Coordinates 433
- 15.2 Latitude and Longitude 433
 15.3 Time 436 CONCEPTUAL Q&A 15.2 Polar Time 439 HIGHLIGHT 15.1 Time Traveler 440
- 15.4 Determining Latitude and Longitude 442
- 15.5 The Seasons and the Calendar 445
 HIGHLIGHT 15.2 Global Positioning System (GPS) 446
 CONCEPTUAL Q&A 15.3 Equal Days and Nights 447
 CONCEPTUAL Q&A 15.4 Hot and Cold Weather 449
 HIGHLIGHT 15.3 A Brief History of the Western
 Calendar 451
- 15.6 Precession of the Earth's Axis 452

Key Terms **453**, Matching **454**, Multiple Choice **454**, Fill in the Blank **455**, Short Answer **455**, Visual Connection **456**, Applying Your Knowledge **457**, Exercises **457**

Chapter 16 The Solar System 458

- 16.1 The Solar System and Planetary Motion 459
- 16.2 Major Planet Classifications and Orbits **462**
- 16.3 The Planet Earth **465** <u>CONCEPTUAL Q&A 16.1</u> Another Foucault Pendulum **467**
- 16.4 The Terrestrial Planets 468
- 16.5 The Jovian Planets 472
 CONCEPTUAL Q&A 16.2 Space Exploration and Gravity Assist 473
 HIGHLIGHT 16.1 Juno Reveals Jupiter 475
- 16.6 The Dwarf Planets 478
- 16.7 The Origin of the Solar System 483
- 16.8Other Planetary Systems484HIGHLIGHT 16.2The Search for Exoplanets485

Key Terms **486**, Matching **486**, Multiple Choice **486**, Fill in the Blank **487**, Short Answer **487**, Visual Connection **488**, Applying Your Knowledge **489**, Important Equation **489**, Exercises **489**

Copyright 2021 Cengage Learning. All Rights Reserved. May not be copied, scanned, or duplicated, in whole or in part. WCN 02-200-203

Chapter 17 Moons and Small Solar

System Bodies 490

- 17.1 Structure, Origin, and Features of the Earth's Moon **491** CONCEPTUAL Q&A 17.1 No Magnetic Field **492**
- 17.2 Lunar Motion Effects: Phases, Eclipses, and Tides 495
 HIGHLIGHT 17.1 Seeing Only One Side of the Moon 496
 CONCEPTUAL Q&A 17.2 A Phase for Every Eclipse 499
 PHYSICAL SCIENCE TODAY 17.1 Total Solar Eclipses 500
 CONCEPTUAL Q&A 17.3 Copper Moon 502
- 17.3 Moons of the Terrestrial Planets 504
- 17.4 Moons of the Jovian Planets 505
- 17.5 Moons of the Dwarf Planets 508
- 17.6 Small Solar System Bodies: Asteroids, Meteoroids, Comets, and Interplanetary Dust 510
 Key Terms 515, Matching 515, Multiple Choice 516, Fill in the Blank 517, Short Answer 517, Visual Connection 518, Applying Your Knowledge 519, Exercises 519

Chapter 18 The Universe 520

- 18.1 The Celestial Sphere 521 CONCEPTUAL Q&A 18.1 Celestial Coordinates 523
- 18.2 The Sun: Our Closest Star 524
- 18.3 Classifying Stars 528
- 18.4 The Life Cycle of Low-Mass Stars 531
- 18.5 The Life Cycle of High-Mass Stars 534
 PHYSICAL SCIENCE TODAY 18.1 Gravity Waves 537
 CONCEPTUAL Q&A 18.2 Black Hole Sun 538
- 18.6 Galaxies 539 HIGHLIGHT 18.1 Determining Astronomical Distances 544
- 18.7 Cosmology 546
 CONCEPTUAL Q&A 18.3 The Expanding Universe 548
 HIGHLIGHT 18.2 Age of the Universe 550

Key Terms **552**, Matching **552**, Multiple Choice **553**, Fill in the Blank **554**, Short Answer **554**, Visual Connection **555**, Applying Your Knowledge **556**, Important Equations **556**, Exercises **556**

Chapter 19 The Atmosphere 557

- 19.1 Atmospheric Composition and Structure 558
- 19.2 Atmospheric Energy Content 562
 CONCEPTUAL Q&A 19.1 Hot Time 564
 HIGHLIGHT 19.1 Blue Skies and Red Sunsets 565
 HIGHLIGHT 19.2 The Greenhouse Effect 566
 CONCEPTUAL Q&A 19.2 Violet Sky 568
- 19.3 Atmospheric Measurements and Observations 569
 CONCEPTUAL Q&A 19.3 Not Dense Enough 570
 PHYSICAL SCIENCE TODAY 19.1 Pressures in You: Blood and Intraocular 572
 CONCEPTUAL Q&A 19.4 Slurp It Up 572

19.4 Air Motion **577**

19.5 Clouds 582

HIGHLIGHT 19.3 Cloud Families and Types 583

Key Terms **587**, Matching **587**, Multiple Choice **587**, Fill in the Blank **588**, Short Answer **588**, Visual Connection **589**, Applying Your Knowledge **589**, Important Equation **590**, Exercises **590**

Chapter 20 Atmospheric Effects 591

- 20.1 Condensation and Precipitation 592
- 20.2 Air Masses **595** HIGHLIGHT 20.1 El Niño (the Little Boy) and La Niña (the Little Girl) **599**
- 20.3 Storms 600
 PHYSICAL SCIENCE TODAY 20.1 Don't Go Under That Tree! Lightning Formation and Tree Strikes 601
 CONCEPTUAL Q&A 20.1 What a Thundersnow! 602
 CONCEPTUAL Q&A 20.2 Black Ice 603
 HIGHLIGHT 20.2 Wind Chill Temperature Index 604
 CONCEPTUAL Q&A 20.3 Snowy Cold 605
 CONCEPTUAL Q&A 20.4 There She Blows 609
 HIGHLIGHT 20.3 Naming Hurricanes 612
 20.4 Atmospheric Pollution 612
- CONCEPTUAL Q&A 20.5 A Laughing Matter 616
- 20.5 Climate and Pollution 620
 PHYSICAL SCIENCE TODAY 20.2 Ruminating Up Some CH₄ 622

 HIGHLIGHT 20.4 The Ozone Hole and Global Warming 623

Key Terms **625**, Matching **625**, Multiple Choice **625**, Fill in the Blank **626**, Short Answer **626**, Visual Connection **627**, Applying Your Knowledge **627**, Exercises **628**

Chapter 21 Structural Geology and Plate Tectonics 629

- 21.1 The Earth's Interior Structure **630** CONCEPTUAL Q&A 21.1 The Earth's Interior Boundaries **631**
- 21.2 Continental Drift and Seafloor Spreading 63221.3 Plate Tectonics 637
- CONCEPTUAL Q&A 21.2 Continents in Balance 639 HIGHLIGHT 21.1 Tectonic Activity on Mars 640 21.4 Plate Motion and Volcanoes 642
- 21.4 Frace Motion and Volcandes 042
 21.5 Earthquakes 644

 CONCEPTUAL Q&A 21.3 Los Angeles Meets San
 Francisco 645
 HIGHLIGHT 21.2 Earthquake Risk in North America 647
 CONCEPTUAL Q&A 21.4 The 2010 Big Shake
 in Haiti 649
 HIGHLIGHT 21.3 Deadly Tsunamis 650
- 21.6 Crustal Deformation and Mountain Building **651** Key Terms **655**, Matching **655**, Multiple Choice **656**, Fill in the Blank **657**, Short Answer **657**, Visual Connection **658**, Applying Your Knowledge **658**

Copyright 2021 Cengage Learning. All Rights Reserved. May not be copied, scanned, or duplicated, in whole or in part. WCN 02-200-203

Chapter 22 Minerals, Rocks,

and Volcanoes 659

22.1 Minerals 660 CONCEPTUAL Q&A 22.1 Cutting Diamonds 664
22.2 Rocks 666
22.2 Conceptual October 202 End Contemport

- CONCEPTUAL Q&A 22.2 Energy for the Rock Cycle 668 22.3 Janeous Rocks 668
- 22.4 Igneous Activity and Volcanoes **671** HIGHLIGHT 22.1 Kīlauea: The Most Active Volcano in the World **674**
- 22.5 Sedimentary Rocks 678
- 22.6 Metamorphic Rocks 683

Key Terms **686**, Matching **686**, Multiple Choice **687**, Fill in the Blank **688**, Short Answer **688**, Visual Connection **689**, Applying Your Knowledge **689**

Chapter 23 Surface Processes 691

- 23.1 Weathering 692 CONCEPTUAL Q&A 23.1 Moon Weathering 694
- 23.2 Erosion 696
 23.3 Groundwater 702
 HIGHLIGHT 23.1 The Earth's Largest Crystals 703
- CONCEPTUAL Q&A 23.2Powering the Hydrologic Cycle70423.4Shoreline and Seafloor Topography707
- HIGHLIGHT 23.2 The Highest Tides in the World 708 Key Terms 713, Matching 713, Multiple Choice 714, Fill in the Blank 714, Short Answer 715, Visual Connection 715, Applying Your Knowledge 716

Chapter 24 Geologic Time 717

- 24.1 Fossils **718** HIGHLIGHT 24.1 How Fossils Were Formed **720** CONCEPTUAL Q&A 24.1 Fossilized Jellyfish **721**
- 24.2 Relative Geologic Time 721
- 24.3 Radiometric Dating **726** CONCEPTUAL Q&A 24.2 Dinosaur Dating **731**
- 24.4 The Age of the Earth 732
 24.5 The Geologic Time Scale 733 HIGHLIGHT 24.2 The K-Pg Event: The Disappearance of the Dinosaurs 737

Key Terms **738**, Matching **739**, Multiple Choice **739**, Fill in the Blank **740**, Short Answer **740**, Visual Connection **741**, Applying Your Knowledge **742**, Exercises **742**

Appendixes A-1

Answers to Confidence Exercises A-23

Answers to Selected Questions A-26

Glossary G-1

Index I-0

Copyright 2021 Cengage Learning. All Rights Reserved. May not be copied, scanned, or duplicated, in whole or in part. WCN 02-200-203

Preface

S cience and technology are the driving forces of change in our world today. They revolutionize all aspects of our lives, including communication, transportation, medical care, the environment, politics, and education. To understand and fully participate in this transformation, it is important that today's students advance their knowledge of science. In addition to increasing their understanding of the principles of science, it is imperative that students know how science is truly conducted, and when, where, and to what science is applied. Equipped with this knowledge, they can better adapt to their environment and make informed decisions that ultimately affect their lives and the lives of others.

Approach

An Introduction to Physical Science (IPS) had its beginnings in the late 1960s for a course at Ohio University. Science was a popular offering at the time with the excitement of the first mission to the Moon. James T. Shipman wrote a physics section, which was quickly followed by sections of the other physical sciences. Published locally at first, the textbook was picked up and published nationally in 1971. It flourished and went on for subsequent editions. In 2009, IPS won the McGuffey Longevity Award from Textbook & Academic Authors Association. The award recognizes a textbook whose excellence has been demonstrated over time, must have been in print at least 15 years, and still be selling. That was for the Eleventh Edition, and now we present a Fifteenth Edition.

What makes IPS such a long running textbook? Over the years there have been many changes and developments in science, and IPS has addressed these by keeping current and up-to-date. Our motivation to present advancements in science is driven by the interests of the students taking this course. Student interest is often overshadowed by the belief that the study of science should focus exclusively on technical skills and understanding. To counter this, IPS uses a predominately conceptual approach with descriptions and examples that students will understand and find relevant to their life and education.

In keeping with this approach, we added a new feature to the Fifteenth Edition, *Physical Science Today*. These articles showcase current technologies and applications, some of which have important biological and medical uses. Take a look at these in the list given on the next page. Also below is our approach to mathematics so that students always have a reference for the math they'll be solving. Only basic high school math is needed for this course. Worked out Exercises are given. Also new to the Fifteenth Edition is a *Thinking It Through* section that has been added to each exercise prior to the answer to show the student the thought process for solution. Our hope is these new features, along with the hallmarks of fourteen previous editions, will make your course a learning and rewarding experience.

One of the outstanding features of this textbook continues to be its emphasis on fundamental concepts. We build on these concepts as we progress through the chapters. For example, Chapter 1, which introduces the concepts of measurement, is followed by chapters on the basic topics of physics: motion, force, energy, heat, wave motion, electricity and magnetism, atomic physics, and nuclear physics. This foundation in physics is useful in developing the principles of chemistry, astronomy, meteorology, and geology in the chapters that follow. We hope that this will lead to more students choosing careers in the sciences, engineering, and mathematics.

Evolving from previous editions of *An Introduction to Physical Science*, the goal of the new Fifteenth Edition is to present the physical sciences in a way that promotes an active learning approach. IPS aims to inspire curiosity, involve students in every step of the learning process and improve their overall science literacy. The text's real-world emphasis along with scaffolded pedagogy are further enhanced in this Fifteenth Edition by a new active learning digital workbook in WebAssign[®], Cengage's online learning

Copyright 2021 Cengage Learning. All Rights Reserved. May not be copied, scanned, or duplicated, in whole or in part. Due to electronic rights, some third party content may be suppressed from the eBook and/or eChapter(s)

Copyright 2021 Cengage Learning. All Rights Reserved. May not be copied, scanned, or duplicated, in whole or in part. WCN 02-200-203

platform. The Digital Workbook lessons will expose students to in-depth, comprehensive activities with rich targeted feedback that will help them build a conceptual and practical mastery of key ideas in physical science. It provides a new source of contextual support for students and teachers, and provides an auxiliary study guide for when assessment time comes around.

To address the need for critical reasoning and problem-solving skills in an everchanging technological world, we emphasize fundamental concepts in the five divisions of physical sciences: physics, chemistry, astronomy, meteorology, and geology. Topics are treated both descriptively and quantitatively, in a fashion ideal for nonscience majors, providing instructors with greater flexibility in teaching. Concepts are thoroughly introduced and are followed with quantitative examples. Features like Highlights and Physical Science Today provide extended information on applied sciences. Consistent with prior editions, the end-of-chapter section has dozens of questions for review in various forms. We hope that instructors find the textbook up-to-date, with clear, concise, and classical treatment of the physical sciences. As instructors, you have great flexibility in emphasizing certain topics for a one-semester course or using the full set of topics for a two-semester course.

Organizational Updates and Key Features in the Fifteenth Edition

Physical Science Today (PST)—These descriptions link important concepts in physical science to current technologies and applications of current interest. Some are important biological and medical applications. These include:

Chapter 1: What's Your Body Density? Try BMI

Chapter 2: Rotating Tablet Screens

Chapter 4: Light Bulbs That Last 50,000 Hours?

Chapter 5: Boyle's Law: Breathing and the Heimlich Maneuver

Chapter 6: Deaf and Can Still Hear? Bone Conduction

Chapter 7: Visual Acuity and 20/20 Vision

Chapter 8: Sensitive to the Touch: Touch Screens

Chapter 10: Zapped with Gamma Rays: Irradiated Food

Chapter 10: Smoking and Tobacco Radiation: Bad for Your Health

Chapter 12: Lithium-Ion Rechargeable Batteries

- Chapter 13: Auto Air Bag Chemistry and Millions of Recalls
- Chapter 14: DNA Gene Therapy
- Chapter 17: Total Solar Eclipses
- Chapter 18: Gravity Waves

Chapter 20: Don't Go Under That Tree! Lightning Formation and Tree Strikes

Chapter 20: Ruminating Up Some CH₄

New Topic Highlights for this edition:

Chapter 13: Acids and Bases in Your Stomach

- Chapter 14: Breathalyzers
- Chapter 15: Time Traveler

Chapter 16: Juno Reveals Jupiter

Chapter 21: Tectonic Activity on Mars


Chapter 22: Kilauea: The Most Active Volcano in the World

- Updated photographs and information of the latest astronomical discoveries like exoplanets, Pluto's surface, gravity waves, supermassive black holes, and the age of the universe.
- Thinking It Through (TIT)—Following Example questions and before given Solutions, TIT sections help students engage critical thinking, analysis, and problem-solving strategies while working through the example.

Physical Science Today 7.1 Visual Acuity and 20/20 Vision

Do you have 20/20 vision? If so, you have good visual acuity, to 2015, 2010, and 205. Many people have a visual acuity of which is darfty or sharpness of vision. What the 2020 route the In the second s





Copyright 2021 Cengage Learning. All Rights Reserved. May not be copied, scanned, or duplicated, in whole or in part. Due to electronic rights, some third party content may be suppressed from the eBook and/or eChapter(s)

Editorial review has deemed that any suppressed content does not materially affect the overall learning experience. Cengage Learning reserves the right to remove additional content at any time if subsequent rights restrictions require it

- *Did You Know*—Each chapter begins with key questions and their accompanying sections to help quickly orient students and introduce them to the central ideas of the chapter.
- *Facts*—Each chapter begins with a list of *Facts*, a brief description of pertinent, interesting, and user-friendly items regarding concepts and topics to be covered in the chapter.
- *Key Questions*—A short set of preview questions ask about important topics that will be covered in the following section.
- *Did You Learn?*—A short set of answers to the *Key Questions* reviews what the student should know after reading a section.
- *Conceptual Question and Answer*—These test student comprehension with a *Conceptual Question*, often related to an everyday application, and give the answer, which reinforces the topic of the text.

Math Coverage and Support

Each discipline in science is treated both descriptively and quantitatively. To make the Fifteenth Edition user-friendly for students who are not mathematically inclined, we

1. The acceleration produced by an unbalanced force acting on an object (or mass) is directly proportional to the magnitude of the force ($a \propto F$) and in the direction of the force (the \propto symbol is a proportionality sign). In other words, the greater the unbalanced force, the greater the acceleration.	
 The acceleration of an object being acted on by an unbalanced force is inversely pro- portional to the mass of the object (a α 1/m). That is, for a given unbalanced force, the greater the mass of an object, the smaller the acceleration. 	
Combining these effects of force and mass on acceleration gives	
acceleration = $\frac{\text{unbalanced force}}{\text{mass}}$	
When appropriate units are used, the effects of force and mass on acceleration can be written in equation form as $a = F/m$. Or, as commonly written in terms of force in magnitude form, we have Newton's second law of motion :	
force = mass × acceleration F = ma 3.1	

continue to introduce concepts to be treated mathematically as follows. First, the concept is defined, as briefly as possible, using words. The definition is then presented, where applicable, as an equation in word form. And, finally, the concept is expressed in symbolic notation.

This is an example of the language-first introduction to a mathematical concept for Newton's Second Law. It first describes the empirical features of the law in a narrative form, then writes out the relationship as a 'word equation' and then finally using symbols as a numbered equation.

The level of mathematics in the textbook continues to be no greater than that of general high school math. Appendixes A, B, C, D, E, F, and G provide a review of the math skills needed to deal with the mathematical exercises in this textbook. It may be helpful for students to begin their study by

working through these seven appendixes. This will help identify and remediate common challenges students face in mathematics and thereby build their confidence and ability to solve quantitative exercises in the textbook. Additional *Practice Exercises* for mathematical concepts and skills are available in WebAssign.

Assistance is also offered to students by means of in-text worked *Examples* and followup *Confidence Exercises* (with answers). However, the emphasis on these exercises, whether descriptive or quantitative, is left to the discretion of the instructor. For instance, the end-of-chapter material may be selected according to the instructor's preferences. For those who want to maintain a more descriptive approach, they can choose to omit the Exercises and use the other end-of-chapter sections for assignments.

Complete Ancillary Support

An Introduction to Physical Science, Fifteenth Edition, is supported by a complete set of ancillaries. Each piece has been designed to enhance student understanding and to facilitate creative instruction.

Instructor Resources

Instructor Solutions Manual (ISM): Includes worked-out solutions to all exercises in the text. The ISM is available through the Instructor Companion Site and WebAssign.

Copyright 2021 Cengage Learning. All Rights Reserved. May not be copied, scanned, or duplicated, in whole or in part. WCN 02-200-203

Instructor's Guide to Accompany Laboratory Guide: Contains useful information and sample data for many of the experiments in this manual, and has worked-out calculations and even typical answers for the exercises and questions. This material has been prepared to help both experienced and inexperienced laboratory instructors, and will be especially useful to laboratory assistants assigned to do the grading for these experiments when they are used in a formal laboratory setting, but anyone needing to prepare lecture or demonstration material for physical science classes at any level can benefit from this information. The Instructor's Guide to Accompany Laboratory Guide is available through the Instructor Companion Site and WebAssign.

PowerPoint Lecture Tools: PowerPoint slides are available for every chapter of the text. Each presentation contains important concepts, images, and questions from each chapter and section to help guide lectures and activities. In addition to lecture slides, other available presentations contain only the images from each chapter, for use on assignments, tests, and projects and clicker content is also available. All PowerPoint lecture tools are available through the Instructor Companion Site and WebAssign.

Cengage Testing, Powered by Cognero[®]: Cognero is a flexible online system that allows you to author, edit, and manage test bank content online. You can create multiple versions of your test in an instant and deliver tests from your LMS or exportable PDF or Word docs you print for in-class assessment.

Test Banks: Microsoft Word-compatible versions of the text's test banks are included and can be imported into your Learning Management System (LMS). Word-compatible test banks are available through the Instructor Companion Site.

Student Ancillaries

Laboratory Guide: The Laboratory Guide contains 55 experiments in the five major divisions of physical science: physics, chemistry, astronomy, geology, and meteorology. Each experiment includes an introduction, learning objectives, a list of apparatus, procedures for taking data, and questions. The Laboratory Guide is available as a print-on-demand item.

Active Learning Online with WebAssign


WebAssign for Shipman, Wilson, Higgins, Lou's *An Introduction to Physical Science*, Fifteenth Edition: Exclusively from Cengage Learning, WebAssign combines the exceptional mathematics, physics, and astronomy content that you know and love with the most powerful online homework solution. Designed with engaging activities, immediate feedback, an interactive eBook, and a digital workbook, this platform helps students develop a deeper conceptual understanding of their subject matter. Online assignments can be constructed by selecting from hundreds of text-specific problems or supplemented with problems from any Cengage Learning textbook. WebAssign also includes the Cengage MindTap Reader: an engaging and customizable eBook that lets you tailor the textbook to fit your course and connect with your students. It includes highlighting and other tools for students and is also available to download in the Cengage Mobile App.

Copyright 2021 Cengage Learning. All Rights Reserved. May not be copied, scanned, or duplicated, in whole or in part. WCN 02-200-203

WebAssign for An Introduction to Physical Science, Fifteenth Edition

New Opportunities for Active Learning

Digital Workbook The new Digital Workbook is a series of online lessons that interweave narrative, assessment elements, and a variety of interactive media to form a singular learning activity.



Written in a conversational and engaging tone, these lessons constitute a primer of relevant topics essential to developing a functional awareness of the topic at hand. The goal then is to address each topic as a dialogue with the reader explaining the idea to them in the most straightforward and direct way possible. It is not a formalized approach as those nuances can be sought out by the learner as needed.

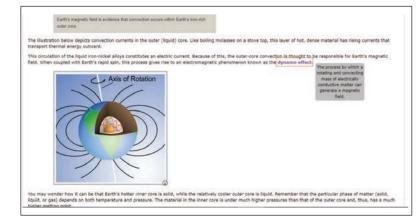
Educational research on introductory science courses tells us that no one "gets" science on their first instruction. Rather than trying to cover the topic exhaustively, the workbook acts as the very first exposure to each idea in order to set up a solid basis of understanding that can be built upon via subsequent reading, discussions, and exercises.

The pacing of the workbook is such that there are frequent checkpoints and opportunities for brief reflection throughout the lesson using a variety of different question types following narrative, short animations, or html interactive simulations. Definitions are available by moving the cursor over the highlighted key terms providing context-specific reminders to those students who need them without disrupting the narrative flow for those that do not. Each question contains rich targeted feedback that explains not only what went wrong but also in what context their answer would have been correct. The feedback also serves to reinforce the lesson by offering a rejoinder following a correct response. Because the rejoinder text persists after the lesson has been completed, the student is able to return to the lesson in order to review the extended narrative that they "created" by going through the workbook activities.

Virtual Astronomy Labs A strong understanding of astronomy, cosmology, and the foundations of the universe are essential components of *An Introduction to Physical Science*. WebAssign now offers students a chance to dive deeper into Astronomy through Virtual Astronomy Labs that are integrated into the IPS WebAssign course. This is a set of interactive, active learning experiences that combine analysis of real astronomical data with robust simulations to

provide a true online laboratory experience for your course. Each lab is presented in a modular format containing individual auto-graded segments, giving you the control to assign it as a standalone activity or as part of a larger learning experience.

Concise tutorials summarize the relevant content in sections that can be opened and closed for quick access during follow-up activity or assessment. Targeted feedback guides students in revising any incorrect answers. Many items provide scaffolding to build skills and confidence in the use of simple algebra, geometry, and proportional reasoning to solve astronomy problems.



MindTap Reading eBook Content You and your students have access to a MindTap Reader (MTR) in WebAssign. The MTR is an interactive eBook with multimedia enabled, plus extra features that turn your student's textbook into a one of a kind learning tool.

The MindTap Reader provides:

- A modern, interactive study experience with embedded multimedia
- Answers to practice problems embedded right in the text
- Learning flexibility with Readspeaker Text-to-Speech capabilities
- Easy highlighting, note taking and bookmarking
- Improved accessibility with an HTML5-based experience
- Anytime, anywhere access through the Cengage Mobile App

Access your ebook in the Cengage Mobile App:



Acknowledgments

We wish to thank our colleagues and students for the many contributions they continue to make to this textbook through correspondence, questionnaires, and classroom testing of the material. We would also like to thank all those who have helped us greatly in shaping this text over the years, including the following recent reviewers:

Jennifer Cash, South Carolina State University Richard Holland, Southeastern Illinois College Mark Holycross, Spartanburg Methodist College Trecia Markes, University of Nebraska—Kearney Eric C. Martell, Millikin University Robert Mason, Illinois Eastern Community College Edgar Newman, Coastal Carolina University Michael J. O'Shea, Kansas State University Kendra Sibbernsen, Metropolitan Community College Todd Vaccaro, Francis Marion University

We are grateful to those individuals and organizations who contributed photographs, illustrations, and other information used in the text. We are also indebted to the Cengage Learning staff and several others for their dedicated and conscientious efforts in the production of *An Introduction to Physical Science*. We especially would like to thank Mark Santee, Product Director; Nate Thibeault and Rita Lombard, Product Managers; Michael Jacobs, Learning Designer; Michael Lepera, Senior Content Manager; Kyra Kruger and Tim Biddick, Product Assistants; Janet del Mundo, Marketing Director; Tim Cali, Marketing Manager; and Lizz Anderson, Art Director. We would like to particularly thank the Subject Matter Experts whose input inspired a number of improvements to this edition; they are Jordan Fantini, Kelly Beatty, Matt Kohlmeyer, and Joshua Roth. For their work on the Digital Workbook, available in WebAssign, we would like to thank Amy Gonzalez, Jenny Carton, Chris Jessamy, Alec Landow, Emily Todd, Betsy Fredell, Michiel van Rhee, Jen Pogue, Miranda Adkins, Tony Sprinkle, and Steve Harvell.

As in previous editions, we continue to welcome comments from students and instructors of physical science and invite you to send us your impressions and suggestions.

About the Authors

With the Fifteenth Edition of *An Introduction to Physical Science*, first published nationally in 1971, the textbook has had a long run of 50 years. This accomplishment reflects the contributions over the years of several authors who are now deceased. We pay tribute to them: *James T. Shipman*, originator of the text and contributing to Editions 1–9 (as the book is known as the "Shipman" book, his name is retained on the authors' list); *Jerry L. Adams*, Editions 1–5; and *Aaron W. Todd*, Editions 7–11. Their contributions remain an integral part of *An Introduction to Physical Science*.


That being said, we have for the current edition:

Jerry D. Wilson received his physics degrees from: B.S., Ohio University; M.S., Union College (Schenectady, NY); and Ph.D., Ohio University. He is one of the original authors of the first edition of *An Introduction to Physical Science* and has several physical science and physics textbooks to his credit. In addition, Wilson has for over 35 years written a weekly question-and-answer column, the *Curiosity Corner* (originally the *Science Corner*), published in several area newspapers. He is currently Emeritus Professor of Physics at Lander University, Greenwood, SC. Email: jwilson@greenwood.net

Charles A. (Chuck) Higgins received his B.S. degree in physics from the University of Alabama in Huntsville and his M.S. and Ph.D. degrees in astronomy from the University of Florida. Areas of interest and research include planetary and solar radio astronomy, astronomy education, and public outreach. He is currently a Professor in the Department of Physics and Astronomy at Middle Tennessee State University in Murfreesboro, Tennessee. Email: chuck.higgins@mtsu.edu

Bo Lou received his B.S. and M.S. degrees in optical engineering from Zhejiang University, and a Ph.D. degree in physics from Emory University. Bo is currently a Professor of Physics at Ferris State University. He has also co-authored other college physics textbooks. Email: loub@ferris.edu

Measurement



Did You Know?	Section
There are five major divisions in physical science.	1.1
Mass and weight are related, but mass is the fundamental quantity.	1.4
Density describes the compactness of matter or mass per unit volume of a substance.	1.6

S cience is concerned with the description and understanding of our environment. A first step is to measure and describe the physical world. Over the centuries, humans have developed increasingly sophisticated methods of measurement, and scientists make use of the most advanced of these.

We are continually making measurements in our daily lives. Watches and clocks are used to measure the time it takes for events to take place. A census is taken every 10 years in the United States to determine (measure) the population. Money, calories, and the days and years of our lives are counted.

It was once thought that all things could be measured with exact certainty. But as smaller and smaller objects were measured, it became evident that the act of measuring distorted the measurement. This uncertainty in making measurements of the very small is discussed in more detail in Chapter 9.5. (Note that "Chapter 9.5" means "Chapter 9, Section 5." This format will be used throughout this book to call your attention to further information in another part of the book.)

Measurement is crucial to understanding our physical environment, but first let's discuss the physical sciences and the methods of scientific investigation.

CHAPTER

1

It is a capital mistake to theorize before one has data. Insensibly one begins to twist the facts to suit the theories, instead of the theories to suit the facts.

Sherlock Holmes (Arthur Conan Doyle, 1859–1930)

< Bring in the chain for a measurement. No first and 10!

Chapter Outline

- 1.1 The Physical Sciences 2
- 1.2 Scientific Investigation 3
- 1.3 The Senses 4 Highlight 1.1 The "Face" on
- Mars 5 1.4 Standard Units and Systems of Units 6

Conceptual Q&A 1.1 Time and Time Again 10

- 1.5 More on the Metric System 12
- 1.6 Derived Units and Conversion Factors 14 Physical Science Today 1.1 What's Your Body Density? Try BMI 17 Highlight 1.2 Is Unit Conversion Important? It Sure Is 20
- 1.7 Significant Figures 21

Copyright 2021 Cengage Learning. All Rights Reserved. May not be copied, scanned, or duplicated, in whole or in part. WCN 02-200-203

PHYSICS FACTS

• Tradition holds that in the twelfth century, King Henry I of England decreed that 1 yard should be the distance from his royal nose to the thumb of his outstretched arm. (Had King Henry's arm been 3.37 inches longer, the yard and the meter would have been equal in length.)

• Is the old saying "A pint's a pound the world around" true? It depends on what you are talking about. The saying is a good approximation for water and similar liquids. Water weighs 8.3 pounds per gallon, so one-eighth of that, or 1 pint, weighs 1.04 lb.

• The United States officially adopted the metric system in 1893.

1.1 The Physical Sciences

Key Questions*

- What are the two major divisions of natural science?
- What are the five major divisions of physical science?

Think about the following:

- *Hung up.* A basketball player leaping up to make a shot seems to "hang" in the air before he slam-dunks a basketball.
- *Spot you one.* Driving in the summer, you may see what looks like water or a "wet spot" on the road ahead, but you never get to it.
- *All stuck up.* The professor rubs a balloon on his sweater and touches it to the ceiling, and the balloon stays there.
- Mighty small. There are pictures of individual atoms.
- It doesn't add up. Exactly 100 cc of ethanol alcohol is mixed with exactly 100 cc of water, and the resulting mixture is less than 200 cc.
- *Get in line*. There won't be a total solar eclipse visible from the United States until 2024, but there will be more visible elsewhere before then.
- Dark Moon. The dark side of the Moon isn't dark all the time.
- A bolt from the blue. You don't have to be in a thunderstorm for lightning to strike.
- No blow. One continent has no hurricanes, and a particular latitude has none either.
- *All shook up.* An earthquake with a magnitude of 8.0 on the Richter scale is not twice as energetic as one with a magnitude of 4.0 (but about a million times more).
- *Keep an eye on the sky*. There is evidence that a meteorite caused dinosaurs to become extinct.

Would you like to know how or why such things occur, or how they are known? All these statements are explained in this book. Most people are curious about such topics, and explanations of these and many other phenomena are obtained through scientific observations. The above statements pertain to physical science, but there are several other branches of science as well.

Science (from the Latin scientia, meaning "knowledge") may be defined as an organized body of knowledge about the natural universe and the processes by which that knowledge is acquired and tested. In general, there are social sciences, which deal with human society and individual relationships, and natural sciences, which investigate the natural universe. In turn, the natural sciences are divided into the biological sciences (sometimes called life sciences), which are concerned with the study of living matter, and the physical sciences, which involve the study of nonliving matter.

This book introduces the various disciplines of physical science, the theories and laws fundamental of each, some of the history of their development, and the effect each has on our lives. Physical science is classified into five major divisions (• Fig. 1.1):

- *Physics*, the most fundamental of the divisions, is concerned with the basic principles and concepts of matter and energy.
- Chemistry deals with the composition, structure, and reactions of matter.
- *Astronomy* is the study of the universe, which is the totality of all matter, energy, space, and time.
- *Meteorology* is the study of the atmosphere, from the surface of the Earth to where it ends in outer space.

*Key Questions are listed at the beginning of each section. The answers to these questions are found in the section and in the related Did You Learn? at the end of the section.

Copyright 2021 Cengage Learning. All Rights Reserved. May not be copied, scanned, or duplicated, in whole or in part. WCN 02-200-203

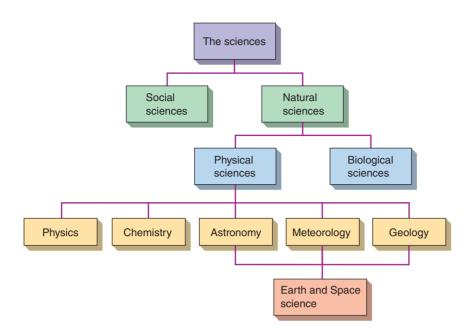


Figure 1.1 The Major Physical Sciences A diagram showing the five major physical sciences and how they fit into the various divisions of the sciences. (See text for discussion.)

Geology is the science of the planet Earth: its composition, structure, processes, and history. (The last three physical sciences are sometimes combined as *Earth and Space Science*.)

Physics is considered the most fundamental of these divisions because each of the other disciplines applies the principles and concepts of matter and energy to its own particular focus. Therefore, our study of physical science starts with physics (Chapters 1–10); then moves on to chemistry (Chapters 11–14), astronomy (Chapters 15–18), meteorology (Chapters 19 and 20); and ends with geology (Chapters 21–24).

This exploration will enrich your knowledge of the physical sciences and give you perspective on how science has grown throughout the course of human history; how science influences the world we live in today; and how it is employed through *technology* (the application of scientific knowledge for practical purposes).

Did You Learn?*

- Biological (life) and physical sciences make up the natural sciences.
- The major divisions of physical science are physics, chemistry, astronomy, meteorology, and geology.

1.2 Scientific Investigation

Key Questions

- What does the scientific method say about the description of nature?
- Do scientific laws and legal laws have anything in common?

Theory guides. Experiment decides. Johannes Kepler (1571–1630)

Today's scientists do not jump to conclusions as some of our ancestors did, which often led to superstitious results. Today, measurements are the basis of scientific investigation. Phenomena are observed, and questions arise about how or why these phenomena occur. These questions are investigated by the **scientific method**.

Copyright 2021 Cengage Learning. All Rights Reserved. May not be copied, scanned, or duplicated, in whole or in part. WCN 02-200-203

^{*}Did You Learn? notes are listed at the end of each section and relate to the Key Questions at the beginning of each section.

The scientific method can be broken down into the following elements:

- 1. Observations and measurements (quantitative data).
- 2. *Hypothesis*. A possible explanation for the observations; in other words, a tentative answer or an educated guess.
- 3. *Experiments*. The testing of a hypothesis under controlled conditions to see whether the test results confirm the hypothetical assumptions, can be duplicated, and are consistent. If not, more observations and measurements may be needed.
- 4. Theory. If a hypothesis passes enough experimental tests and generates new predictions that also prove correct, then it takes on the status of a theory, a well-tested explanation of observed natural phenomena. (Even theories may be debated by scientists until experimental evidence decides the debate. If a theory does not withstand continued experimentation, then it must be modified, rejected, or replaced by a new theory.)
- 5. *Law*. If a theory withstands the test of many well-designed, valid experiments and there is great regularity in the results, then that theory may be accepted by scientists as a *law*. A law is a concise statement in words or mathematical equations that describes a fundamental relationship of nature. Scientific laws are somewhat analogous to legal *laws*, which may be repealed or modified if inconsistencies are later discovered. Unlike legal laws, scientific laws are meant to describe, not regulate.

The bottom line on the scientific method is that *no hypothesis, theory, or law of nature is valid unless its predictions are in agreement with experimental (quantitative measurement) results.* See • Fig. 1.2 for a flowchart representing the scientific method.

The **Highlight 1.1: The "Face" on Mars**, which follows, illustrates the need for the scientific method.

Did You Learn?

- No hypothesis, theory, or law of nature is valid unless its predictions are in agreement with experimental results.
- Scientific laws describe nature, and legal laws regulate society.

1.3 The Senses

Key Questions

- Which two senses give us the most information about our environment?
- How may our senses be enhanced?

Our environment stimulates our senses, either directly or indirectly. The five senses (sight, hearing, touch, taste, and smell) make it possible for us to know about our environment. Therefore, the senses are vitally important in studying and understanding the physical world.

Most information about our environment comes through sight. Hearing ranks second in supplying the brain with information about the external world. Touch, taste, and smell, although important, rank well below sight and hearing in providing environmental information.

All the senses have limitations. For example, the unaided eye cannot see the vast majority of stars and galaxies. We cannot immediately distinguish the visible stars of our galaxy from the planets of our solar system, which all appear as points of light (although with time the planets move). The limitations of the senses can be reduced by using measuring instruments such as microscopes and telescopes. Other examples of limitations are our temperature sense of touch being limited to a range of hotness

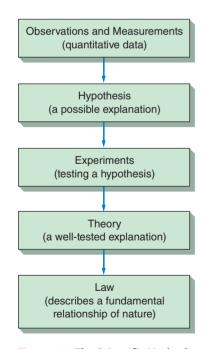


Figure 1.2 The Scientific Method A flowchart showing the elements of the scientific method. If experiments show that a hypothesis is not consistent with the facts, more observations and measurements may be needed.

Copyright 2021 Cengage Learning. All Rights Reserved. May not be copied, scanned, or duplicated, in whole or in part. WCN 02-200-203

Highlight 1.1 The "Face" on Mars

In 1976, NASA's Viking 1 spacecraft was orbiting Mars. When snapping photos, the spacecraft captured the shadowy likeness of an enormous head, 2 miles from end to end and located in a region of Mars called Cydonia (Fig. 1a).

The surprise among the mission controllers at NASA was quickly tempered as planetary scientists decided that the "face" was just another Martian mesa, a geologic landform common in the Cydonia region. When NASA released the photo to the public a few days later, the caption noted a "huge rock formation . . . which resembles a human head . . . formed by shadows giving the illusion of eyes, nose, and mouth." NASA scientists thought that the photo would attract the public's attention to its Mars mission, and indeed it did!

The "face" on Mars became a sensation, appearing in newspapers (particularly tabloids), in books, and on TV talk shows. Some people thought that it was evidence of life on Mars, either at present or in the past, or perhaps that it was the result of a visit to the planet by aliens. As for NASA's contention that the "face" could be entirely explained as a combination of a natural landform and unusual lighting conditions, howls arose from some of the public about "cover-up" and "conspiracy." Other people, with a more developed scientific attitude, gave provisional acceptance to NASA's conclusion, realizing that extraordinary claims (aliens) need extraordinary proof.

Twenty-two years later, in 1998, the Mars Global Surveyor (MGS) mission reached Mars, and its camera snapped a picture of the "face" 10 times sharper than the 1976 Viking photo. Thousands waited for the image to appear on NASA's website. The photo revealed a natural landform, not an alien monument. However, the image was taken through wispy clouds, and some people were still not convinced that the object was just a plain old mesa.

Not until 2001 did the MGS camera again pass over the object. This time there were no clouds, and the high-resolution picture was clearly that of a mesa similar to those common in the Cydonia region and the American West (Fig. 1b).

Why would so many articles and books be written extolling the alien origin of the "face"? Perhaps many authors were trading on the gullibility and ignorance of part of our population to line their own pockets or to gain attention. If so, the best ways to deal with similar situations in the future would be to improve the standard of education among the general public and to emphasize the importance of a well-developed scientific method.

Source: Most of the information for this Highlight came from Tony Phillips, "Unmasking the Face on Mars," NASA, May 24, 2001.

and coldness before injury and our hearing being limited to a certain frequency range (Chapter 6.4).

Not only do the senses have limitations, but they also can be deceived, thus providing false information about our environment. For example, perceived sight information may not always be a true representation of the facts because the brain can be fooled. There are many well-known optical illusions, such as those shown in • Fig. 1.3. Some people may be quite convinced that what they see in such drawings actually exists as they perceive it. However, we can generally eliminate deception by using instruments. For example, rulers can be used to answer the questions in Fig. 1.3a and b.

Did You Learn?

- Sight and hearing give us the greatest amount of information about our environment.
- The limitations of the senses can be reduced by using instruments, such as microscopes and telescope for sight.





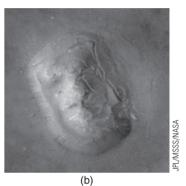
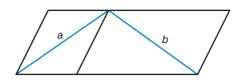


Figure 1 The Face on Mars (a) In 1976, at the low resolution of the Viking 1 camera, the appearance of a sculpted face can be seen. (b) In 2001, at the high resolution of the Mars Global Surveyor camera, the object is seen to be a common mesa.



(a) Is the diagonal line b longer than the diagonal line a?

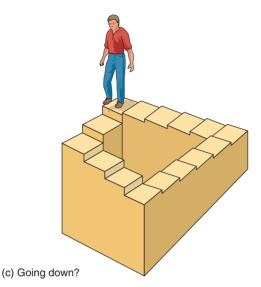
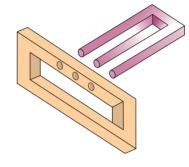


Figure 1.3 Some Optical

Illusions We can be deceived by what we see. Answer the questions under the drawings.

(b) Are the horizontal lines parallel or do they slope?



(d) Is something dimensionally wrong here?

1.4 Standard Units and Systems of Units

Key Questions

- What is a standard unit?
- What are the standard units of length, mass, and time in the SI?

To describe nature, we make measurements and express these measurements in terms of the magnitudes of units. Units enable us to describe things in a concrete way, that is, numerically. Suppose that you are given the following directions to find the way to campus when you first arrive in town: "Keep going on this street for a few blocks, turn left at a traffic light, go a little ways, and you're there." Certainly some units or numbers would be helpful.

Many objects and phenomena can be described in terms of the *fundamental* physical quantities of length, mass, and time (*fundamental* because they are the most basic quantities or properties we can imagine). In fact, the topics of *mechanics*—the study of motion and force—covered in the first few chapters of this book require *only* these physical quantities. Another fundamental quantity, electric charge, will be discussed in Chapter 8. For now, let's focus on the units of length, mass, and time.

To measure these fundamental quantities, we compare them with a reference, or standard, that is taken to be a standard unit. That is, a **standard unit** is a *fixed and reproducible value for the purpose of taking accurate measurements*. Traditionally, a government or international body establishes a standard unit.

A group of standard units and their combinations is called a system of units. Two major systems of units in use today are the **metric system** and the **British system**. The latter is used primarily in the United States, whereas the metric system is used throughout most of the world. The United States is the only major country that has not gone completely metric (• Fig. 1.4).

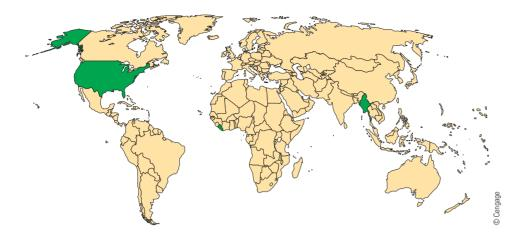


Figure 1.4 A Mostly Metric

World Map of world showing metric and nonmetric nations (in green). The metric system is used throughout most of the world. The United States is the only major country that has not gone completely metric. Other countries include Liberia in Africa and Myanmar in Asia.

Length

The description of space might refer to a location or to the size of an object (amount of space occupied). To measure these properties, we use the fundamental quantity of **length**, *the measurement of space in any direction*.

Space has three dimensions, each of which can be measured in terms of length. The three dimensions are easily seen by considering a rectangular object such as a bath-tub (• Fig. 1.5). It has length, width, and height, but each dimension is actually a length. The dimensions of space are commonly represented by a three-dimensional Cartesian coordinate system (named in honor of French mathematician René Descartes, 1596–1650, who developed the system).

The standard unit of length in the metric system is the **meter** (m), from the Greek *metron*, "to measure." It was defined originally as one ten-millionth of the distance from the geographic North Pole to the Earth's equator (\bullet Fig. 1.6a). A portion of the meridian between Dunkirk, France, and Barcelona, Spain, was measured to determine the meter length, and that unit was first adopted in France in the 1790s. One meter is slightly longer than 1 yard, as illustrated in Fig. 1.6b.

From 1889 to 1960, the standard meter was defined as the length of a platinum– iridium bar kept at the International Bureau of Weights and Measures in Paris, France. However, the stability of the bar was questioned (for example, length variations occur with temperature changes), so new standards were adopted in 1960 and again in 1983. The current definition links the meter to the speed of light in a vacuum, as illustrated in Fig. 1.6c. Light travels at a speed of 299,792,458 meters/second (usually listed as 3.00×10^8 m/s). So, by definition, 1 meter is the distance light travels in 1/299,792,458 of a second.

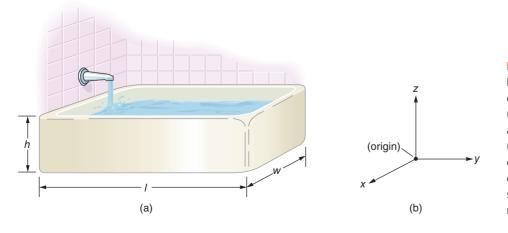
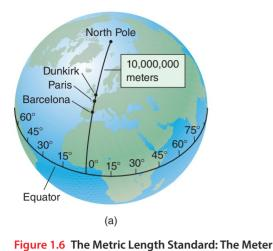
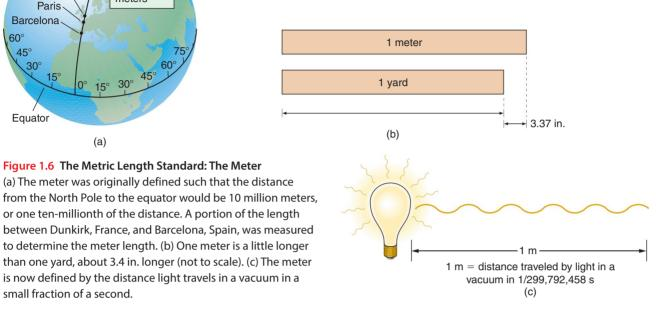


Figure 1.5 Space Has Three Dimensions (a) The bathtub has dimensions of length (*I*), width (*w*), and height (*h*), but all are actually measurements of length. (b) The dimensions of space are commonly represented by a threedimensional Cartesian coordinate system (*x*, *y*, *z*) with the origin as the reference point.

Copyright 2021 Cengage Learning. All Rights Reserved. May not be copied, scanned, or duplicated, in whole or in part. WCN 02-200-203



small fraction of a second.



The standard unit of length in the British system is the foot, which historically was referenced to the human foot. As noted in the Physics Facts at the beginning of this chapter, King Henry I used his arm to define the yard. Other early units commonly were referenced to parts of the body. For example, the hand is a unit that even today is used in measuring the heights of horses (1 hand is 4 in.).

Mass

Mass is the amount of matter an object contains. The more massive an object, the more matter it contains. (More precise definitions of mass in terms of force and acceleration, and in terms of gravity, will be discussed in Chapter 3.)

The standard metric unit of mass is the kilogram (kg). Originally, this amount of matter was related to length and was defined as the amount of water in a cubic container 0.10 m, or 10 cm, on a side (• Fig. 1.7a). However, for convenience, the mass standard was referenced to a material standard (an artifact or a human-made object). The kilogram was defined to be the mass of a cylinder of platinum-iridium kept at the International Bureau of Weights and Measures in Paris. The U.S. prototype (copy) is kept at the National Institute of Standards and Technology (NIST) in Washington, D.C. (Fig. 1.7b).

This standard is based on an artifact rather than on a natural phenomenon. Even though the cylinder is kept under controlled conditions, its mass is subject to slight changes because of contamination and loss from surface cleaning. A property of nature, by definition, is always the same and in theory can be measured anywhere. While in the final production stages of this book (2019), the International Committee for Weights and Measures has adopted a new definition of the kilogram based on a fundamental quantity, Planck's constant. Planck's constant is discussed in Chapter 9.2.

The unit of mass in the British system is the slug, a rarely used unit. We will not use this unit in our study because a quantity of matter in the British system is expressed in terms of weight on the surface of the Earth and in units of pounds. (The British system is sometimes said to be a gravitational system.) Unfortunately, weight is not a fundamental

Copyright 2021 Cengage Learning. All Rights Reserved. May not be copied, scanned, or duplicated, in whole or in part. WCN 02-200-203

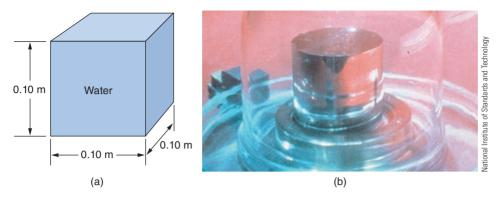


Figure 1.7 The Metric Mass Standard: The Kilogram (a) The kilogram was originally defined in terms of a specific volume of water, that of a cube 0.10 m on a side (at 4°C, the temperature at which water has its maximum density). As such, the mass standard was associated with the length standard. (b) Prototype kilogram number 20 is the U.S. standard unit of mass. The prototype is a platinum–iridium cylinder 39 mm in diameter and 39 mm high.

quantity, and its use often gives rise to confusion. Of course, a fundamental quantity should be the same and not change. However, weight is the gravitational attraction on an object by a celestial body, and this attraction is different for different celestial bodies. The gravitational attraction of a body depends on its mass.

For example, on the less massive Moon, the gravitational attraction is $\frac{1}{6}$ of that on the Earth, so an object on the Moon weighs $\frac{1}{6}$ of its weight on the Earth. This means a suited astronaut who weighs 300 pounds on the Earth will weigh $\frac{1}{6}$ that amount, or 50 pounds, on the Moon, but the astronaut's mass will be the same (\bullet Fig. 1.8).

A fundamental quantity does not change at different locations. The astronaut has the same mass, or quantity of matter, wherever he or she is. As will be learned in Chapter 3.3, mass and weight are related, but they are not the same. For now, keep in mind that *mass, not weight, is the fundamental quantity*.

Time

Each of us has an idea of what time is, but when asked to define it, you may have to ponder a bit.

Some terms often used when referring to time are *duration*, *period*, *and interval*. A common descriptive definition is that **time** is the *continuous*, *forward flow of events*. Without

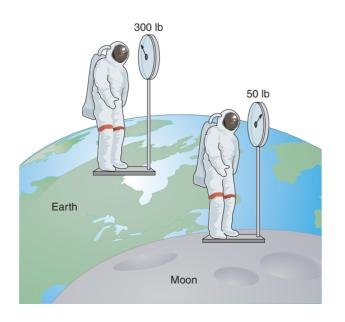


Figure 1.8 Mass Is the Fundamental Quantity The weight of an astronaut on the Moon is $\frac{1}{6}$ the astronaut's weight on the Earth, but the astronaut's mass is the same at any location.

Copyright 2021 Cengage Learning. All Rights Reserved. May not be copied, scanned, or duplicated, in whole or in part. WCN 02-200-203